# LynTec surgex.

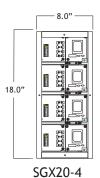
## SGX Series Power Conditioning for the RPC Series


- Available in 4, 8, and 12 module units.
- Factory installed in LynTec Sidecars and ships attached to Lyntec panels.
- Advanced Series Mode surge protection
- Advanced Impedance Tolerant EMI/RFI filtering
- Self-test circuit with visual indicator
- 10-year warranty
- Made in U.S.A.

#### **Available Models:**

- SGX20-4
- SGX20-8
- SGX20-12

Add the model suffix to any RPC series panels







SGX20-12

#### **SPECIFICATIONS**

Load Rating: 20 amps per circuit @ 120 volts

Power Requirement (no load): 15 watts per circuit

Surge Let-Through Voltage (6000-volt surge): 0 volts

UL 1449 Adjunct Classification Test Results:

1000 surges, 6000 volts, 3000 amps, B3 pulse;

Measured suppressed voltage: 170 volts; no failures.

Federal Guidelines: Grade A, Class 1, Mode 1 (CID A-A-55818)

EMI/RFI Filter, Normal Mode (50-ohm load): 40 dB @ 100 kHz; 50 dB @ 300 kHz; 50 dB @ 3 MHz; 50 dB @ 30 MHz

EMI/RFI Filter, Common Mode (50-ohm load): 18 dB @ 300 kHz; 30 dB @ 1 MHz; 50 dB @ 5 MHz; 50 dB @ 20 MHz

Maximum Applied Surge Voltage: 6000 volts\*

Maximum Applied Surge Current:

Unlimited, due to current limiting\*

Maximum Applied Surge Energy:

Unlimited, due to current limiting\*

Endurance (C62.41-1991 Category B3 pulses):

1 kV>500,000; 3 kV>10,000; 6 kV>1000

Dimensions: 18.0" (38.0, 50.0, 56.0) H x 8.0" W x 6.0" D (45.72 [95.62, 127, 142.24] x 20.3 x 15.2 cm)

Temperature Range: 5° to 35° C

Humidity Range: 5% to 95% R.H., non-condensing

Agency Listings: ETL and cETL (UL 1449, 2nd edition; CSA

C22.2 No.8-M1986, R2000)

\*1.2 x 50  $\mu$ s pulse, industry standard combination wavesurge, as per IEEE C62.41

Specifications subject to change without notice.

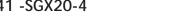
This product, including its components and/or processes carried out thereby, are covered by one or more of the following: U.S. Pat. No. 4,870,534. 4,870,528. 6,728,089. 6,744,613. 7,068,487. Can. Pat. No. 1,333,191. 1,332,439. Other Patents Pending.

### TECHNICAL DESCRIPTION

The SGX20 shall be housed in a steel enclosure. It shall operate from 120 volts AC and have a barrier strip accessible through knock-outs in the enclosure for hardwiring power input and output connections.

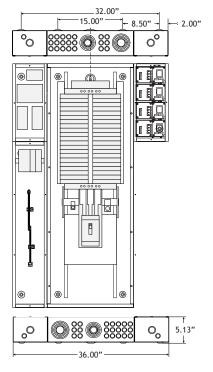
The SGX20 shall have a load rating of 20 amps per circuit at 120 volts, a self-test circuit with visual indicator and provide EMI/RFI filtering. It shall meet Federal Grade A, Class 1, Mode 1 guidelines for powerline surge suppressors and withstand at least 1000 occurrences of surge pulse voltages up to 6000 volts.

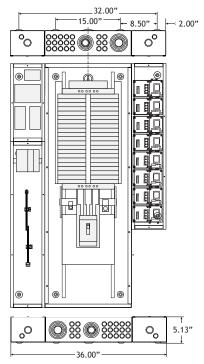
RPC 341 -SGX20-4

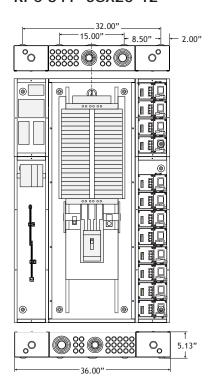


RPC 341 -SGX20-8

RPC 341 -SGX20-12







RPC 329 -SGX20-4

2.00" -15.00" (0) ——36.00" —

RPC 329 -SGX20-8

